

No tools. No fuss. No limits.

Any size and shape you want!

Unlike conventional pop-up displays Curveframe expands effortlessly to give a truly flexible, dynamic and slick approach to exhibiting. It is lightweight, portable and can be configured to any shape you wish – straight or curved. Its universal vertical tubes, straight and curved, allow your stand to grow and change with your business.

A simple, no tools, no fuss, no limits solution!



3mx2m backwall configuration

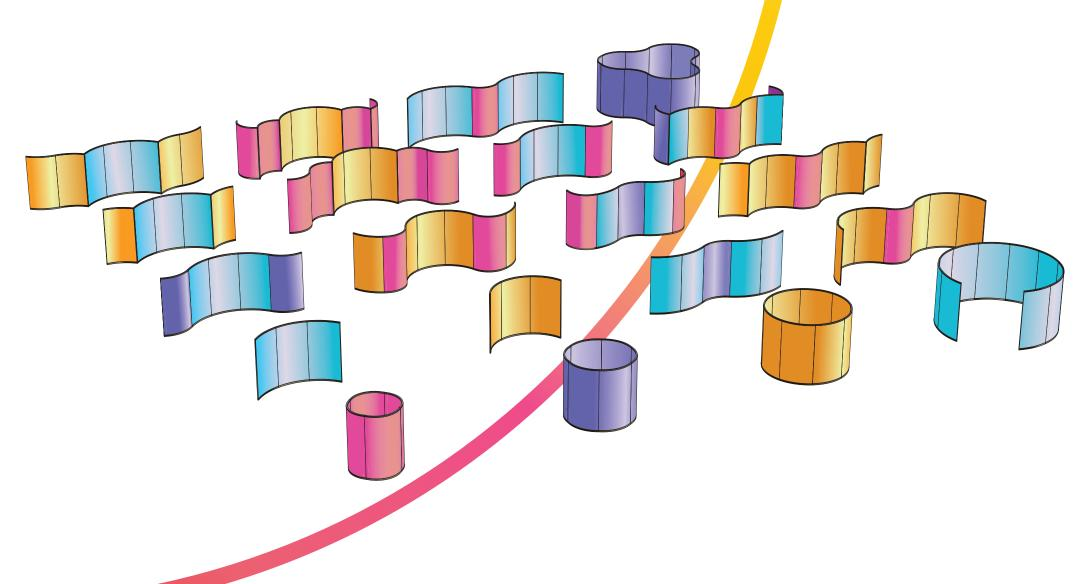


3mx3m corner configuration

Endless possibilities to fit your needs.

Have a unique look and stand out from the crowd.

Curveframe offers a truly unique, dynamic and flexible way to exhibit. Let your creativity run free and design just about any shape imaginable.



Cost effective. Unique. Reuseable.

Curveframe is a cost-effective solution that works for all marketing budgets.

Invest in components that can easily be reused in multiple configurations and save money for future events.

Graphic panels are fully reusable and inside curves and long straights are all interchangeable allowing simple reconfigurations. It's easy to print new graphics should you wish... of your stand, or update messaging. All graphics can be backlit to make your stand look modern and bright.





ales

to shape



You don't have to look like everyone else.

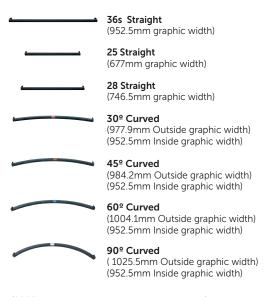
Curveframe creates a unique look to make you stand out.

Curveframe features:

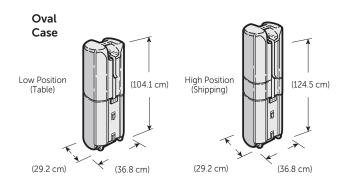
- Light and easy to transport: a full 3m backwall packs compactly in 2 cases with wheels and cases convert into oval tables.
- Strong and universal frame: all tubes are universal making it easy to expand and reconfigure your stand with straight and curved frames to help create different looks.
- Simple and toolless set up the connection system allows you to assemble tubes quickly and easily. The panels will then snap into precise alignment thanks to our clever polarized magnets.



Horizontal Tubes



(2268mm vertical graphic height for all tubes)



Be different. Shine out from the crowd.

Let your personality shine through with backlit panels.

Curveframe is designed to maximise your brand presence, and our fully backlit panels certainly do that. They are perfect for feature panels and towers.





Skyline Whitespace 320 Western Road, Wimbledon, London SW19 2QA United Kingdom 0345 260 5440 curveframe@skylinewhitespace.com

skylinewhitespace.com/curveframe-exhib<mark>iti</mark>on-stands